Nippon Manufacturing Service Corporation (nms) Consolidated Fact Sheet FY2014

Stock exchange listings: JASDAQ Securities Exchange (Stock code: 2162)

nms is the leading manufacturing outsourcing company in Japan, and expanding our business globally and helps to preserve and pass down Japan's exceptional, world-renowed capabilities for Monozukuri.

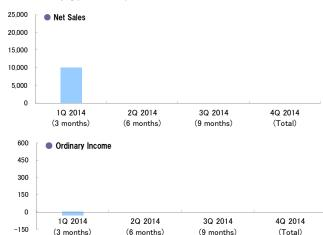
We will provide a one-stop service for Monozukuri in the form of "neo EMS" that handles everything from design and development to repairs and customer service both in Japan and abroad. We are the first Japanese company to acquire a license in Vietnam for in-plant contract manufacturing and contract manufacturing businesses and to receive a permit to provide dispatch labor services in China, the only manufacturing outsourcing company that makes it possible to do "Monozukuri" on the level that Japanese manufacturers want whether in Japan or overseas.


■Summary of Quarterly Financial Information

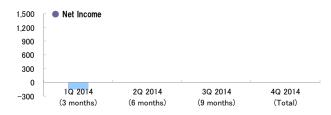
(Million JPY)

	1Q 2014	2Q 2014	3Q 2014	4Q 2014
	(3 months)	(6 months)	(9 months)	(Total)
Net Sales	9,941			
Operating Income	-230			
Ordinary Income	-29			
Net Income	-155			
Net Income per share (JPY)	-1,523.31			
[Financial Data]				
Operating income ratio (%)	-			

[Performance Graph] (Million JPY)







■Mid-Term Business Plan

"the No.1" Player in the Manufacturing Outsourcing Services Industry in Asia

By utilizing group resources, expanding the domestic manufacturing outsourcing business and achieving higher profitability *Building a manufacturing outsourcing platform in China and the ASEAN region, amid the ongoing specialization of the manufacturing industry (Million yen)

nms Group will build a manufacturing and human resource supply system both within Japan and overseas in order to promptly respond to needs for manufacturing outsourcing services both in Japan and overseas and will strive to be the No. 1 player in the manufacturing outsourcing services industry in Asia.

JAPAN

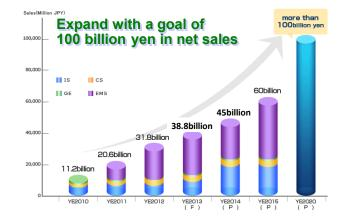
Within the Japanese outosourcing market, business will be limited to fields such as responding to domestic demand and repairs as manufacturers move production bases overseas. Improving the quality of nms Group's services and establishing a competitive advantage by using the manufacturing ("Monozukuri") prowess of SHIMA Electronic Industry and TKR, nms Group will secure profits to use as the source of funds for overseas business

CHINA / ASEAN

In China, nms Group possesses two manufacturing bases as well as the Group is the first Japanese-affiliated company to acquire the license for labor dispatch services. Making use of these advantages, the Group will expand its business through the following efforts: more rapidly expanding its business of dispatching manufacturing workers in China, which has a large human resource market; and developing its contract manufacturing business that the Group can demonstrate its manufacturing ("Monozukuri") prowess in

In Vietnam, meanwhile, the Group has also launched contract manufacturing operations. nms Group will precisely read the outsourcing needs of the various Japanese-affiliated manufacturers and expand its business

					(
Numericial Targets	YE2011	YE2012	YE2013	YE2014(F)	YE2015(P)
Net Sales	20,675	31,832	38,869	45,000	60,000
Operationg Income	602	252	387	820	1,500
Overseas Sales as % of Total Net Sales	35.5%	42.2%	47.0%	51.0%	54.2%



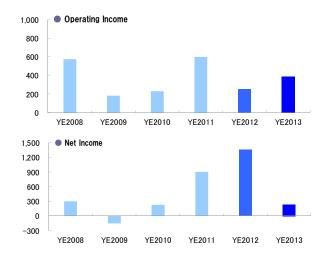
rmance Information (Million J	PY)
rmance Information (Million	J

Operational Results	YE2008	YE2009	YE2010	YE2011	YE2012	YE2013
Net Sales	16,963	14,822	11,224	20,675	31,832	38,869
Operating Income	576	184	234	602	252	387
Ordinary Income	542	174	230	584	266	564
Net Income	302	-152	230	907	1,356	235
Net Income per share (JPY)	14,352.31	-7,143.89	11,497.36	45,595.87	13,552.23	2,303.42
Dividends per share (JPY)	-	-	500	2000	400	300
Net Sales by Business Segment	YE2008	YE2009	YE2010	YE2011	YE2012	YE2013
In-line Solutions (IS)	13,552	11,097	7,936	8,516	9,371	9,538
Manufacturing Solutions (MS)	1,956	2,276	2,526	3,173	2,903	2,386
Global Engineering (GE)	1,454	1,449	762	689	628	611
Electronics Manufacturing Service (EMS)	-	-	-	8297	18,950	26,333
Total assets/Net assets/Equity ratio	YE2008	YE2009	YE2010	YE2011	YE2012	YE2013
Total assets	4,218	2,832	3,117	7,362	18,709	19,061
Net assets	1,252	1,069	1,295	2,169	5,839	6,523
Equity ratio	29.7%	37.8%	41.3%	29.2%	17.9%	19.7%
Cash flow position	YE2008	YE2009	YE2010	YE2011	YE2012	YE2013
Cash flows from operating activities	80	-302	352	671	596	145
Cash flows from investing activities	-71	-21	-80	-196	667	-222
Cash flows from financing activities	19	-132	-264	349	949	-382
Financial Indicators	YE2008	YE2009	YE2010	YE2011	YE2012	YE2013
Operating income ratio (%)	3.2	1.2	2.1	2.9	0.8	1.0
ROE (%)	29.4	-	19.5	42.3	49.4	6.6
ROA (%)	13.3	4.9	7.7	7.9	2.0	3.0

^{*}The Company stared preparing consolidated financial statements in FY2011/03. Up until that time, non-consolidated values were stated for reference.

[Performance Graph] (Million JPY)





■Basic Information (As of March 31, 2013)

- Company Name
- · Head Office ·Established/Incorporated
- Officers

Nippon Manufacturing Service Corporation (nms)

Tokyo Opera City Tower 11F, 3-20-2 Nishi-shinjuku, Shinjuku-ku,Tokyo 163-1411, Japan Sep-85/Aug-90 Capital 500,690,000yen

President: Fumiaki Ono
Executive Managing Director: Norihiko Suehiro
Executive Managing Director: Hidehisa Fukumoto
Executive Director: Kazuyuki Sato

Executive Director: kazumitsu Shiozawa

■Stock Information (As of March 31, 2013)

·Fiscal year end 31-March

· Date of ordinary general Shareholders' Meeting June

 Record date Year-end dividends: March 31/Interim dividends: September 30 ·Number of shares constituting one unit 1share

412,000 shares 108,055 shares Number of shares issued Number of shares authorized 1,820 Number of shareholders

Major Shareholders

Major Shareholders		
Shareholder name	Stock Holdings*	Stock Holding Ratio
JAFCO Buyout No.2 Investment Limited Partnership	38,690	35.8
Fumiaki Ono	18,200	16.8
Kyouji Hasegawa	2,650	2.5
Nomura Securities Co., Ltd.	2,428	2.2
Hidehisa Fukumoto	2,200	2.0
Employee Stock Ownership	1,869	1.7
Fumiya Yamada	1,850	1.7
JAFCO Buyout NO.2 Investment Limited Partnership (Cayman) L.P.	1,610	1.5
Norihiko Suehiro	1,275	1.2
Treasury Stock	5.815	5.4

Share price/Market Value JPY [Closing price, June 28, 2013] / JPY 42,500/4,464M Forward P/E [Consolidated] 8.69

[※] On April 1, 2011, a 5-for-1 stock split was implemented.